

- COTTON
- COCUDAKL
- KAPAS

Kedia Stock & Commodities Research Pvt. Ltd.





#### **Cotton Complex**

Commodity	Expiry	Open	High	Low	Close	% Change
COTTONCANDY	30-Nov-23	58900.00	59300.00	58900.00	59100.00	0.75
COTTONCANDY	31-Jan-24	0.00	0.00	0.00	60000.00	0.00
COCUDAKL	20-Dec-23	2,780.00	2,813.00	2,761.00	2,802.00	0.79
COCUDAKL	19-Jan-24	2,760.00	2,780.00	2,733.00	2,774.00	0.84
KAPAS	30-Apr-24	1,626.00	1,648.00	1,620.00	1,644.00	1.20

#### **International Rates**

Commodity	Price	Open	High	Low	% Chg
US COTTON	86.02	86.21	86.22	85.82	-2.03
ZCE COTTON	16965.00	17010.00	17095.00	16855.00	0.00
ZCE COTTON YARN	21140.00	21140.00	21140.00	21140.00	0.00
USDINR	83.28	83.33	83.26	83.32	0.04

Cottoncandy closed 0.75% higher at 59,100 in response to the USDA's October WASDE report, which reduced U.S. cotton production in the 2023/24 season to 12.8 million bales, mainly due to lower yields in Texas. This announcement carried significant implications as the USDA projected that Brazil would surpass the U.S. in cotton production for the first time in history and come close to exceeding U.S. cotton exports for the first time since the 19th century. Meanwhile, Australia saw a surge in its cotton exports to China, with 61,319 metric tons valued at \$130 million in August. This uptick was attributed to normalized trade relations between the two countries. In India, the Cotton Association of India (CAI) provided its final estimate for the 2022-23 cotton season, raising the production estimate to 31.8 million bales, up from its previous estimate of 31.1 million bales in July. This estimate is slightly higher than the government's third advance estimate of 34.3 million bales for the same season. For the upcoming 2023-24 cotton season, India anticipates a production of 330-340 lakh bales, beginning on October 1. Technically, the cotton market saw short covering, with open interest remaining unchanged at 108. Prices rose by 440 rupees, with support at 58,900 and the potential to test 58,700. On the upside, resistance is likely at 59,300, and a move above could push prices to 59,500.

Disclaimer: http://bit.ly/2ziDavw

kediaadvisory.com









## **Spot Rates**

Commodity	Location	Price	% Chg
29 mm Cotton	राजकोट	27,589.15	-0.2
29 mm Cotton	कादी	27,536.55	-0.69

## **Open Interest Snapshot**

Commodity	Commodity Expiry		% Oi Change	Oi Status
COTTONCANDY	30-Nov-23	0.75	0.00	Short Covering

## **Technical Chart**



## BUY COTTONCANDY NOV @ 58900 SL 58600 TGT 59300-59500. MCX

## **Trading Levels**

Commodity	Expiry	Close	R2	R1	PP	\$1	\$2
COTTONCANDY	30-Nov-23	59100.00	59500.00	59300.00	59100.00	58900.00	58700.00
COTTONCANDY	31-Jan-24	60000.00	20000.00	40000.00	20000.00	40000.00	20000.00

Disclaimer: http://bit.ly/2ziDavw









16 Oct 2023



## **Spot Rates**

Commodity	Location	Price	% Chg
Cotton Seed Oilcake	आकोला	2,623.95	0.04
Cotton Seed Oilcake	कादी	2,576.00	0.23

## **Open Interest Snapshot**

Commodity	Expiry	% Change	% Oi Change	Oi Status
COCUDAKL	20-Dec-23	0.79	5.57	Fresh Buying
COCUDAKL	19-Jan-24	0.84	0.82	Fresh Buying

## **Technical Chart**



## SELL COCUDAKL DEC @ 2840 SL 2880 TGT 2780-2740. NCDEX

## **Trading Levels**

Commodity	Expiry	Close	R2	R1	PP	\$1	\$2
COCUDAKL	20-Dec-23	2,802.00	2844.00	2792.00	2792.00	2771.00	2740.00
COCUDAKL	19-Jan-24	2,774.00	2809.00	2762.00	2762.00	2744.00	2715.00

Disclaimer: http://bit.ly/2ziDavw











## **Spot Rates**

Commodity	Location	Price	% Chg
Kapas	राजकोट	1,442.40	-0.65
Kapas	कादी	1,455.70	-0.12

#### **Open Interest Snapshot**

Commodity	Expiry	% Change	% Oi Change	Oi Status
KAPAS	30-Apr-24	1.20	0.00	Fresh Buying

## **Technical Chart**



## BUY KAPAS APR @ 1630 SL 1610 TGT 1650-1670. NCDEX

# **Trading Levels**


Commodity	Expiry	Close	R2	R1	PP	\$1	<b>S</b> 2
KAPAS	30-Apr-24	1,644.00	1665.00	1654.00	1637.00	1626.00	1609.00

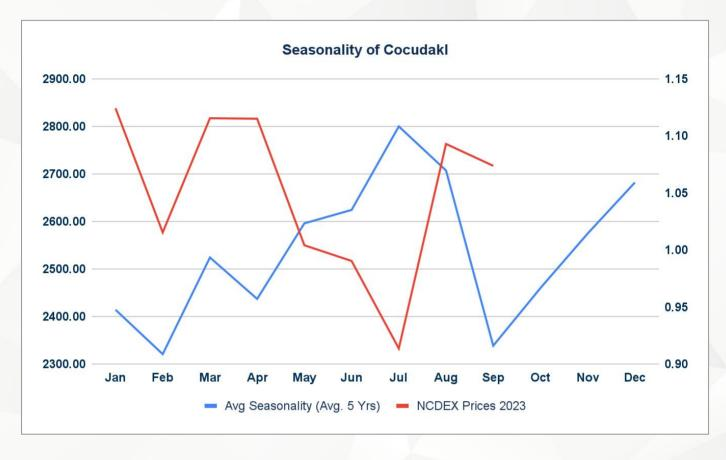
Disclaimer: http://bit.ly/2ziDavw

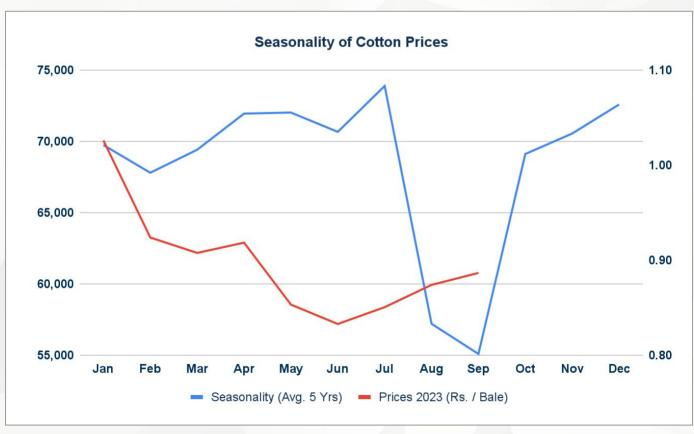













Disclaimer: http://bit.ly/2ziDavw









This Report is prepared and distributed by Kedia Stocks & Commodities Research Pvt Ltd. Our SEBI REGISTRATION NUMBER - INH000006156. for information purposes only. The recommendations, if any, made herein are expressions of views and/or opinions and should not be deemed or construed to be neither advice for the purpose of purchase or sale through KSCRPL nor any solicitation or offering of any investment /trading opportunity. These information/opinions/ views are not meant to serve as a professional investment guide for the readers. No action is solicited based upon the information provided herein. Recipients of this Report should rely on information/data arising out of their own investigations. Readers are advised to seek independent professional advice and arrive at an informed trading/investment decision before executing any trades or making any investments. This Report has been prepared on the basis of publicly available information, internally developed data and other sources believed by KSCRPL to be reliable. KSCRPL or its directors, employees, affiliates or representatives do not assume any responsibility for or warrant the accuracy, completeness, adequacy and reliability of such information/opinions/ views. While due care has been taken to ensure that the disclosures and opinions given are fair and reasonable, none of the directors, employees, affiliates or representatives of KSCRPL shall be liable for any direct, indirect, special, incidental, consequential, punitive or exemplary damages, including lost profits arising in any way whatsoever from the information/opinions/views contained in this Report. The possession, circulation and/or distribution of this Report may be restricted or regulated in certain jurisdictions by appropriate laws. No action has been or will be taken by KSCRPL in any jurisdiction (other than India), where any action for such purpose (s) is required. Accordingly, this Report shall not be possessed, circulated and/ or distributed in any such country or jurisdiction unless such action is in compliance with all applicable laws and regulations of such country or jurisdiction. KSCRPL requires such a recipient to inform himself about and to observe any restrictions at his own expense, without any liability to KSCRPL. Any dispute arising out of this Report shall be subject to the exclusive jurisdiction of the Courts in India.



# **KEDIA STOCKS & COMMODITIES RESEARCH PVT LTD**

Mumbai, India

SEBI REGISTRATION NUMBER - INHO00006156

For more details, please contact: +91 93234 06035 / 96195 51022

Email: info@kediaadvisory.com

Regd.Off.: 1, 2, 3 & 4, 1st Floor, Tulip Bldg, Flower Valley Complex, Khadakpada Circle, Kalyan-(W), Mumbai-421301